





YOUR ROOF DONE RIGHT! EVERYTIME!

www.collins-mrc.com




" THE ASPHALT SHINGLE "

GAF TIMBERLINE SHINGLES ARE THE STANDARD BEARER FOR ARCHITECTURAL SHINGLES IN THE UNITED STATES. OVER 50 YEARS AGO, GAF CREATED THE CLASS OF ARCHITECTURAL SHINGLES THAT SO MANY PEOPLE ENJOY TODAY. REST ASSURED WITH ALL OF THEIR PATENTED FEATURES INCLUDING THEIR NEWEST LAYERLOCK TECHNOLOGY AND STAIN GUARD PROTECTION, YOUR ROOF WILL BE TOP OF THE LINE FOR YEARS TO COME.

- FIBERGLASS ASPHALT CONSTRUCTION
- DIMENSIONS (APPROX.): 131/4" X 39 3/8"
- EXPOSURE: 5 5/8" (143 MM)
- RATED FOR SLOPES AS LOW AS 2:12
- STAINGUARD PLUS ALGAE PROTECTION
- MIAMI-DADE COUNTY PRODUCT CONTROL APPROVED
- UL LISTED TO ANSI/UL 790 CLASS A
- LABOR WARRANTY 5 YEARS



GAF SHINGLE COLOR OPTIONS






THE ASPHALT SHINGLE
COMES IN THE FOLLOWING
COLOR SELECTIONS.


YOUR ROOF IN GAF ASPHALT SHINGLES

NOTE: ALL COLOR OPTIONS
SHOWN ARE AS ACCURATE
AS POSSIBLE. PLEASE
REFER TO ACTUAL COLOR
CHIP SAMPLES BEFORE
MAKING YOUR FINAL COLOR
SELECTION.




"THE SCREW"

THE SCREW IS OUR CLASSIC, ENTRY LEVEL METAL ROOF. IT HAS UNSURPASSED PERFORMANCE IN LIGHT GAUGE PANELS. THIS METAL PANEL IS COMBINED WITH THE LONG-LIFE PERFORMANCE OF GALVALUME® STEEL SUBSTRATE AND A FADE AND CHALK RESISTANT KYNAR 500® (PVDF) BASED FLUROPON® PAINT SYSTEM. IT HAS EXPOSED FASTENERS AND IS ONE OF THE MOST COMMON METAL ROOFING SYSTEMS IN THE WORLD.



- 29 GAUGE METAL
- 3/4" RAISED RIBS EVERY 9"
- EXPOSED FASTENERS TO ATTACH TO THE ROOF
- EXPOSED EDGE RUST INHIBITORS ON EVERY CUT END
- LIMITED 40 YEAR WARRANTY
- LABOR WARRANTY 10 YEARS





YOUR ROOF IN SCREW

NOTE: ALL COLOR OPTIONS
SHOWN ARE AS ACCURATE
AS POSSIBLE. PLEASE
REFER TO ACTUAL COLOR
CHIP SAMPLES BEFORE
MAKING YOUR FINAL COLOR
SELECTION.



" THE SEAM 26/24"

THE SEAM IS OUR STRONGEST, TIGHTEST SEALING, AND TALLEST SEAM HEIGHT OF ANY METAL ROOF SYSTEM WE HAVE. THE SEAM COMES IN TWO DIFFERENT METAL THICKNESSES 26 GAUGE OR THE PREMIUM 24 GAUGE. THE TIGHT SEALING SEAM IS HAND CRIMPED BY OUR INSTALLERS, AND CAN ALSO HAVE SEALANT APPLIED IN THE SEAM BEFORE SEAMING TO ALLOW PANEL TO BE USED ON LOW SLOPE APPLICATIONS. WITH THE ADDITIONAL SEAM HEIGHT THIS PANEL CAN BE INSTALLED ON A SOLID DECK OR CAN SPAN OVER OPEN FRAMING. THE SEAM 26/24 IS QUICKLY BECOMING THE STANDARD BEARER FOR QUALITY IN ALL METAL ROOFING SYSTEMS.




- 26 /24 GAUGE METAL
- 1 ½" MECHANICAL SEAMS
- 16" PANEL WIDTH
- RATED FOR SLOPES AS LOW AS 1/2:12
- STRIATED FOR LIGHT REFRACTION
- HIDDEN FASTENERS TO PREVENT LEAKING
- LIMITED 40 YEAR WARRANTY
- LABOR WARRANTY 30 YEARS



" THE SEAM 26"

" THE SEAM 24"



STANDARD

VS

PREMIUM

YOUR ROOF IN SEAM 26 YOUR ROOF IN SEAM 24



" THE SHINGLE"

THE SHINGLE OFFERS TIMELESS BEAUTY, UNMATCHED QUALITY, AND DURABILITY. IT CAN WITHSTAND THE MOST EXTREME WEATHER CONDITIONS, WHILE MAINTAINING ITS ORIGINAL LOOK FOR YEARS TO COME. THE SHINGLE COMES IN TWO DIFFERENT PROFILES TO RESEMBLE A WOOD SHAKE OR A STONE SLATE, WITHOUT THE MAINTENANCE REQUIRED OF THOSE PRODUCTS, AND ALL THE BENEFITS OF A METAL ROOF. THE SHINGLE UTILIZES STATE OF THE ART PAINTING SYSTEMS THAT EITHER MAKE THE SHINGLE APPEAR AGED OR VARIED COLOR TO ADD DIMENSION. THE SHINGLE IS MADE LOCALLY IN HOP-KINS, MN BY EDCO PRODUCTS, A LEADER IN AESTETICALLY PLEASING EXTERIOR BUILDING PRODUCTS.



- 28 GAUGE METAL (STAMPED)
- HIDDEN FASTENERS TO PREVENT LEAKING
- SLATE/ SHAKE PROFILE
- PANEL EXPOSURE 12" X 48"
- LIMITED 40 YEAR WARRANTY
- LABOR WARRANTY 30 YEARS






YOUR ROOF IN SHINGLE

NOTE: ALL COLOR OPTIONS
SHOWN ARE AS ACCURATE
AS POSSIBLE. PLEASE
REFER TO ACTUAL COLOR
CHIP SAMPLES BEFORE
MAKING YOUR FINAL COLOR
SELECTION.



" THE STONE-COATED"

IS THAT METAL? WHETHER YOU CHOOSE A PRODUCT TO RESEMBLE A SHAKE, SHINGLE, OR TILE, STONE-COATED STEEL ROOFING HAS THE DEEPEST MOST DIMENSIONAL STAMPING OF ANY PRODUCT WE INSTALL. ANY OF THESE PRODUCTS WILL GREATLY ENHANCE THE CURB APPEAL AND VALUE OF ANY HOME WHILE PROVIDING DURABILITY, PERFORMANCE, AND PROTECTION THAT WILL LAST. EACH COLOR CHOICE IS A MIXTURE OF THREE DIFFERENT COLORED GRANULES TO ADD DIMENSION AND AGE THAT HAVE BEEN ADHERED TO 26 GAUGE GALVALUME STEEL. IT MAY NOT LOOK LIKE METAL, BUT HAS ALL THE BENEFITS OF METAL ROOFING - BECAUSE IT IS!



- SHINGLE/ SHAKE/ TILE PROFILES
- 26 GAUGE METAL (STAMPED)
- PANEL EXPOSURE 12"-14.5" X 48"
- FEATURES ABOVE-SHEATHING-VENTILATION
- LIMITED 50 YEAR WARRANTY
- LABOR WARRANTY 30 YEARS





THE STONE-COATED COMES IN THE FOLLOWING PROFILES AND COLOR SELECTIONS. EACH COLOR IS A MIXTURE OF THREE GRANULE COLORS EMBEDDED IN ADHESIVE ON 26 GAUGE GALVALUME STEEL.



BARREL VAULT *PREMIUM PRODUCT

YOUR ROOF IN STONE-COATED

YOUR ROOF IN BARREL VAULT

YOUR QUESTIONS Answered

"HOW LONG WILL THE ROOF LAST?"

"IS IT LOUD WHEN IT RAINS?"

NOPE, IT'S ONLY 3 DECIBELS LOUDER THAN AN ARCHITECTURAL SHINGLE, WHICH IS IMPERCEPTIBLE TO THE HUMAN EAR.

ALL OUR ROOF
SYSTEMS ARE 50+ YEAR
SYSTEMS, AND FEATURE
THE MOST FADE RESISTANT PAINT. KYNAR 500



HOW CAN WE SERVE YOU?

COLLINS-MRC.COM OR CALL US AT (877) 782-0549

"WILL THE SNOW SLIDE OFF?"

"HOW DOES IT HANDLE HAIL?"

TYPICALLY, YES!

ALL OF OUR PANELS ARE CLASS 4 IMPACT WHICH IS THE HIGHEST OF IMPACT RAITINGS.